


Air Quality Flag Program

- Lesson Plans for Different Age Levels
- Free Flags from Montana Health Professionals for a Health Climate Air Quality Flags - MONTANA HEALTH PROFESSIONALS FOR A HEALTHY CLIMATE
- Chance to introduce AirNow.gov and explain that air quality is not stable

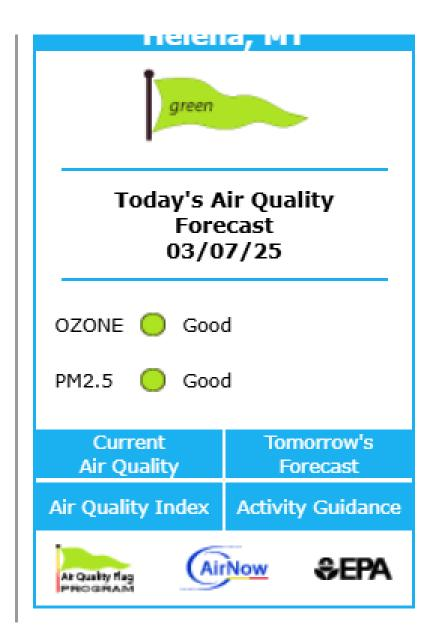






Step 1: Obtain Flags

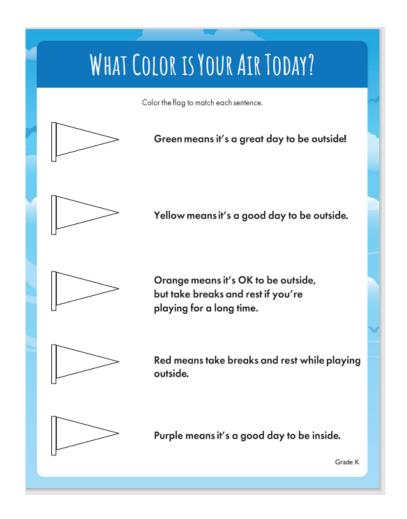
- Free Flags from Montana Health Professionals for a Health Climate
- Air Quality Flags MONTANA HEALTH PROFESSIONALS FOR A HEALTHY CLIMATE




Step 2: Educate Your Community About the Air Quality Guidelines

Air Quality Index		What should I do?
0-50		Good! It's a great day to be outside!
51-100		Moderate: Some risk for those who are sensitive to air pollution
101-150		Unhealthy for Sensitive Groups: Sensitive groups should limit time outside and avoid strenuous outdoor activity
151-200		Unhealthy for Everyone: Everyone should reduce exposure. Limit time outside and take steps for clean indoor air.
201-500	A	Hazardous: Stay inside and filter indoor air. Go elsewhere for cleaner air if needed.

Connect the Flag Program to Story Hour





Step 3: Check Air Quality at AirNow.gov and select the flag for the day

- Sign up for a <u>daily email</u> about the air quality forecast or you can download the Flag Program <u>widget</u> to your homepage. The email and the widget tell you which flag to fly each day.
- Be sure to stress in your publications that air quality changes throughout the day so it is important to check air quality more than once during a smoke event.



Step 4: Share Information about the Health Impacts of Wildfire Smoke and How to Protect Yourself

- Social Media Messaging
- Informational Flyers
- Partnering with local wildfire and air quality organizations
- Email <u>AirQuality@mt.gov</u> for more ideas and resources

